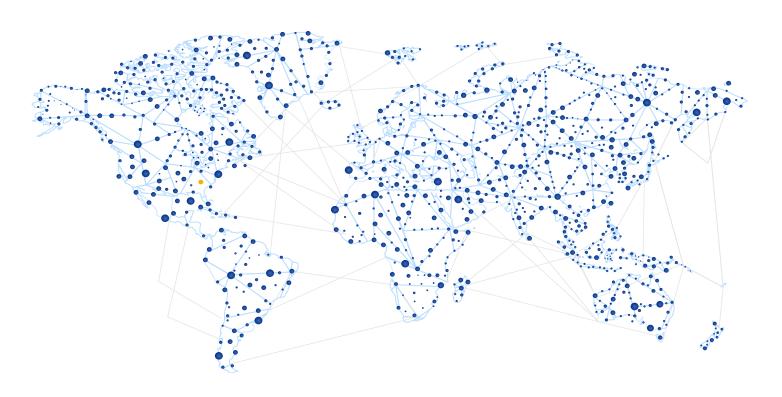


International Activity Report 2015-16

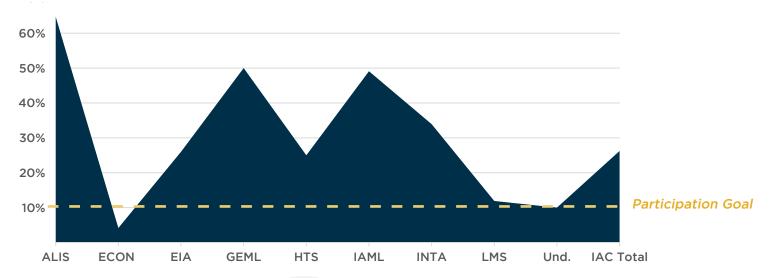
······· >>>> Ivan Allen College of Liberal Arts








IAC IP Participation as a Percentage of Enrollment

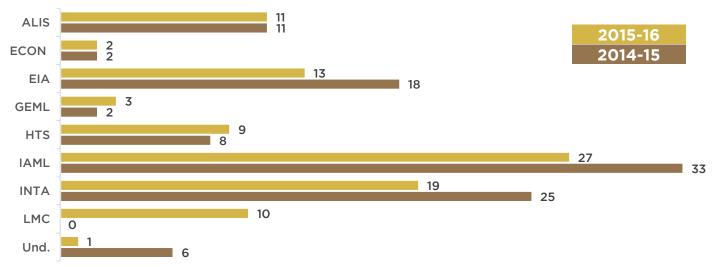




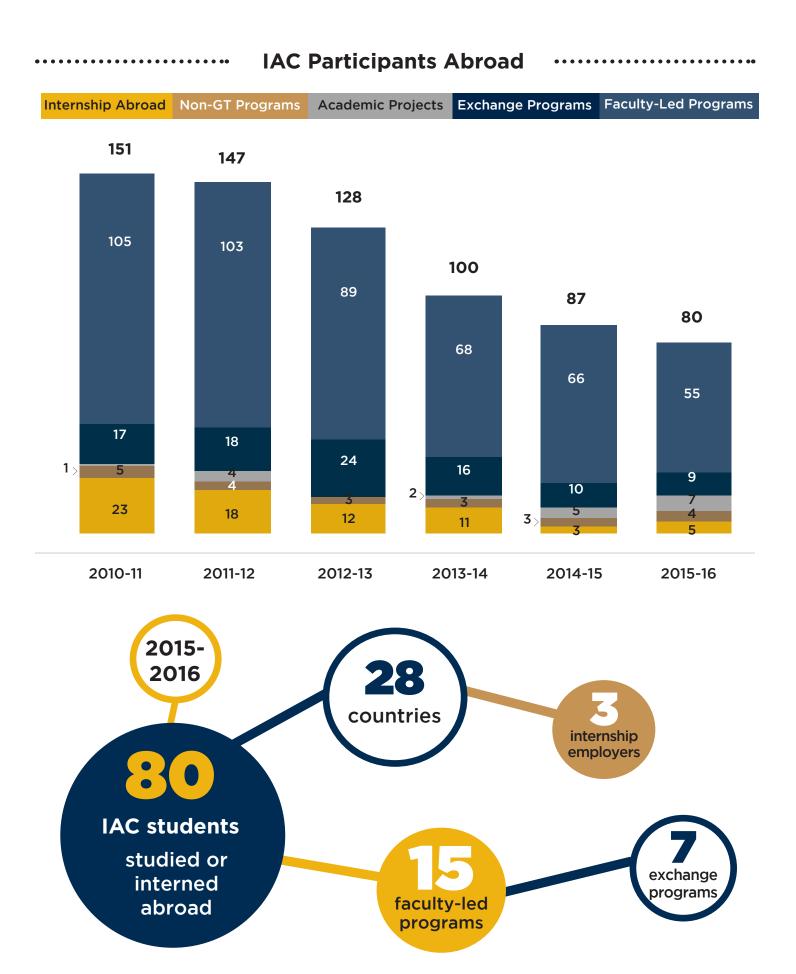
"The time I spent abroad at Tech through the IP program gave me really interesting insight into how other countries view sustainability and climate change, and how we can best work together as different countries to address the problem."

- Emily Pechar, International Affairs and Modern Languages '10

IAC Number of IP Participantsby Major








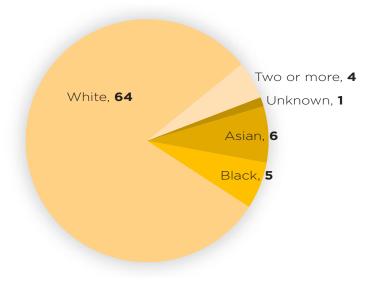




IAC Participants Abroad by Length



IAC Participants Abroad by Race

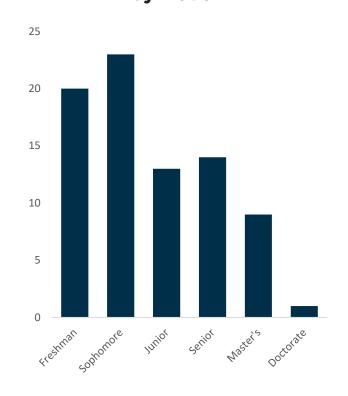




IAC Participants Abroad by Major & Gender

	Numbe	er 🛊	Ť
ALIS	6	100%	0%
Economics	3	33%	67 %
EIA	4	50%	50%
GEML	3	67%	33%
HTS	3	33%	67 %
IAML	19	79%	21%
Int'l Affairs	24	63%	37%
LMC	9	100%	0%
Public Policy	6	60%	40%
Undeclared	2	100%	0%
IAC Total	80	71%	29%

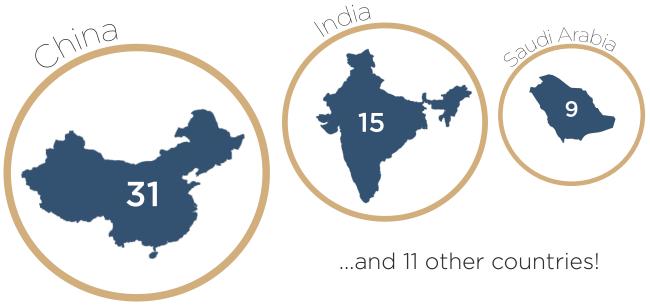
IAC Participants Abroad by Level







IAC International Student Citizenship (F & J Visa Holders) ········





IAC International Students ···· by Gender ·····

75% F 24%

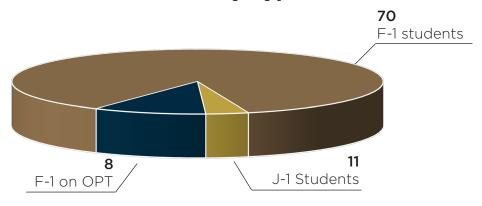




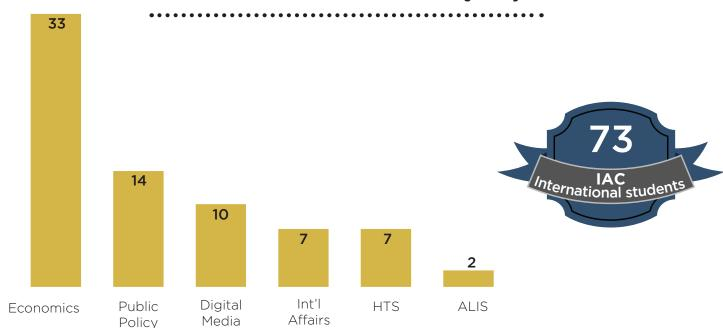




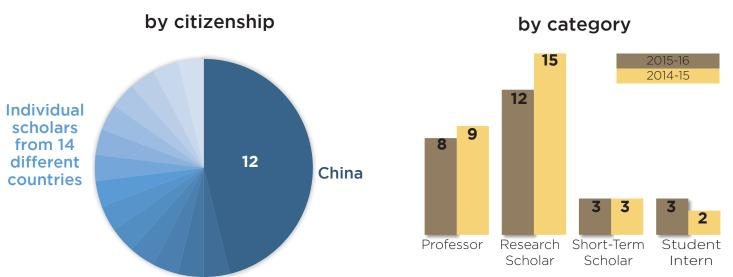
IAC International Students by Type



IAC International Students by Major



IAC International Scholars



Georgia Tech - Overall

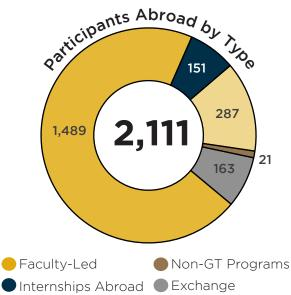




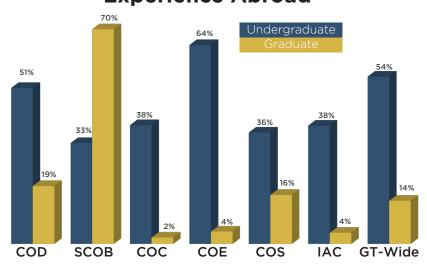
Locations for GT Experiences Abroad

France China England Ireland Germany ...and 53 more

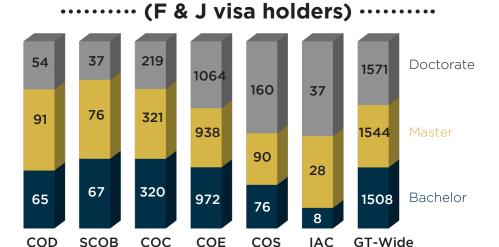




Students Graduating with an Experience Abroad



International Students





China India South Korea France

> Taiwan ...and 115 more

Nationalities of GT

F & J int'l students **4,703**

Academic Projects



F-1 on OPT 1,188